



APPENDIX D: SAR TEST SETUP PHOTOGRAPHS



FCC ID: ZNFVN271	 PCTEST ENGINEERING LABORATORY, INC.	SAR COMPLIANCE REPORT	 LG	Reviewed by: Quality Manager
Test Dates: 08/19/11 - 08/23/11	EUT Type: Cellular/PCS CDMA Phone with Bluetooth			Page i of iv



SAR Test Setup Photo 1 – Right Touch




SAR Test Setup Photo 2 – Right Tilt



FCC ID: ZNFVN271		SAR COMPLIANCE REPORT		Reviewed by: Quality Manager
Test Dates: 08/19/11 - 08/23/11	EUT Type: Cellular/PCS CDMA Phone with Bluetooth			Page ii of iv



SAR Test Setup Photo 3 – Left Touch





SAR Test Setup Photo 4 – Left Tilt

FCC ID: ZNFVN271		SAR COMPLIANCE REPORT		Reviewed by: Quality Manager
Test Dates: 08/19/11 - 08/23/11	EUT Type: Cellular/PCS CDMA Phone with Bluetooth			Page iii of iv



SAR Test Setup Photo 5 – Body-Worn Back at 2.0 cm

Note: Headset Cable is connected to the device during Body-Worn SAR assessment, as seen above.

FCC ID: ZNFVN271		SAR COMPLIANCE REPORT		Reviewed by: Quality Manager
Test Dates: 08/19/11 - 08/23/11	EUT Type: Cellular/PCS CDMA Phone with Bluetooth			Page iv of iv