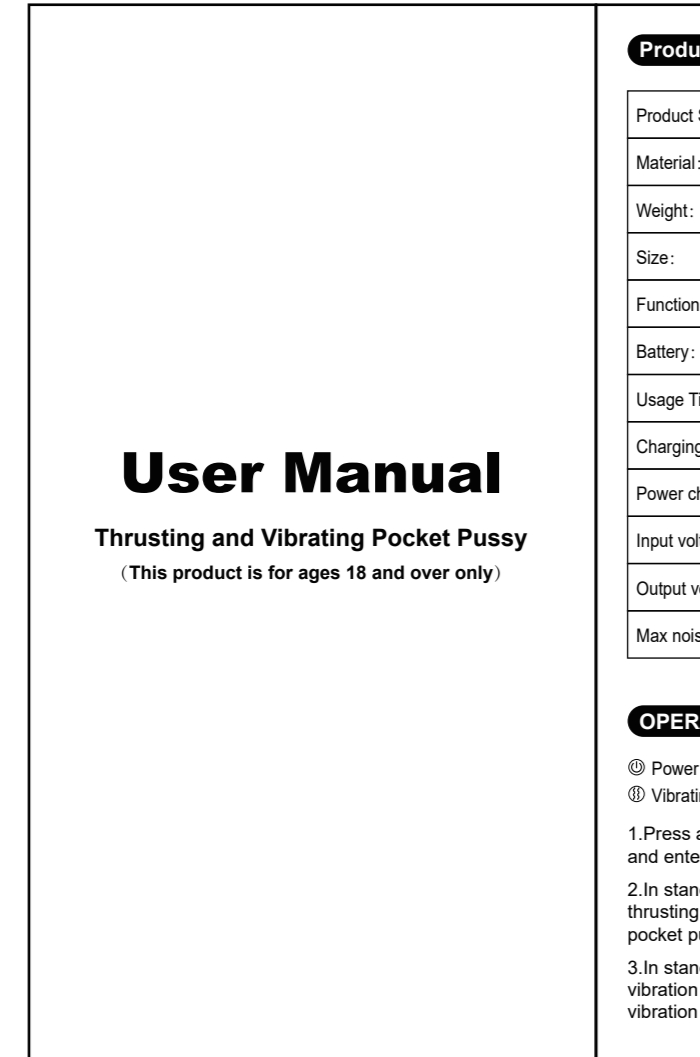


MM

140MM



Testing and Vibrating Pocket Pussy
(This product is for ages 18 and over only)

N GUIDANCE

Thrusting Button

Hold power button for 1.5 seconds to turn on/off
mode.

mode, short press thrusting button to switch
ency, long press for 1.5 seconds to turn this
off.

mode, short press vibrating button to switch
ency, Long press for 1.5 seconds to turn off
.

-1-

2. The power button are low monatomic metal ports for connecting the provided charging cable to these ports. There is no need to worry about positive or negative connection.

3. The battery is fully charged by connecting the USB cable to any power source, such as charging head, PC, power adapter, etc.


4. When the battery is disconnected, the indicator light will flash. When the battery is fully charged, the indicator light will be on.

5. The battery will take 120-150 minutes. The specific charging time varies according to the internal residual power of the battery.

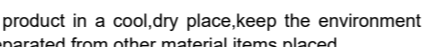
[illegible]

- | | | |
|-----|----|----|
| 1.0 | ex | bo |
| Ne | co | |

and hold the power button for 1.5 seconds to turn on the device and enter standby mode. Then, select either the power button or thrustion function, or turn on both. This will allow you to enjoy your passionate moment to the fullest.

A line drawing of a hand with the index finger pressing a rectangular button on the side of the device. The device is shown in profile, with the button being the power button.


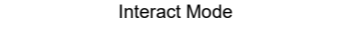
the pussy's surface and interior using water not exceeding 50 °C, and you may also add a small amount of mild dish or neutral soap for clean.



Code.9878

 Manual input to add

Classic Mode



3. Avoid contact with sharp objects to prevent damage to the doll's skin.
4. Store the pocket pussy in a dry and well-ventilated area.
5. Avoid direct sunlight and water exposure.
6. If the doll is not used for an extended period, it is advised to clean it before use.

We would appreciate it if you could take a product survey from the QR code below. After entering your order information, the warranty period will be extended from 1 to 2 years.

Do not place the product in high-temperature areas.

For personal health, do not share the product with others to prevent infection.

The product is feature-rich, avoid excessive use to prevent induced organ sensitivity.

FCC Warning:

This equipment has been tested and found to comply with the limits for a Class B digital device, pursuant to part 15 of the FCC Rules. These limits are designed to provide reasonable protection against harmful interference in a residential installation. This equipment generates, uses and can radiate radio frequency energy and, if not installed and used in accordance with the instructions, may cause harmful interference to radio communications. However, there is no guarantee that interference will not occur in a particular installation. If this equipment does cause harmful interference to radio or television reception, which can be determined by turning the equipment off and on, the user is encouraged to try to correct the interference by one or more of the following measures:

- Reorient or relocate the receiving antenna.
- Increase the separation between the equipment and receiver.
- Connect the equipment into an outlet on a circuit different from that to which the receiver is connected.
- Consult the dealer or an experienced radio/TV technician for help.

Caution: Any changes or modifications to this device not explicitly approved by manufacturer could void your authority to operate this equipment.

This device complies with part 15 of the FCC Rules. Operation is subject to the following two conditions:

(1) This device may not cause harmful interference, and (2) this device must accept any interference received, including interference that may cause undesired operation.

This equipment complies with FCC radiation exposure limits set forth for an uncontrolled environment. This equipment should be installed and operated with minimum distance 0cm between the radiator and your body.